

PIN2



PNP Silicon Power Transistors

Features

- Epoxy Meets UL 94 V-0 Flammability Rating
- Halogen Free

Applications

- Complement to TIP41C
- High switching speed

Mechanical Data

- Package: TO-220AB
- Terminals: Tin plated leads, solderable per J-STD-002 and JESD22-B102
- Unit Weight: 1.9g
- PIN1 PIN2 PIN3 C PIN2 B PIN1 E PIN1:Base PIN2:Collector PIN3 PIN3:Emitter

■ Maximum Ratings (Ta=25°C unless otherwise noted)

ltem	Symbol	Unit	Value
Device marking code			TIP42C
Collector-base voltage	V _{CBO}	V	-100
Collector-emitter voltage	V _{CEO}	V	-100
Emitter-base voltage	V _{EBO}	V	-5
Collector current	Ic	А	-6
Power dissipation	P _D	W	2
Thermal resistance, junction-to-ambient (Note1)	R _{thJA}	°C/W	62.5
Junction temperature	Tj	°C	-55 to +150
Storage temperature	T _{STG}	℃	-55 to +150

Note1: Device mounted on PCB with minimum recommended pad layout and additional heat sink (25mm x 23mm x 15mm) attached.

1/5

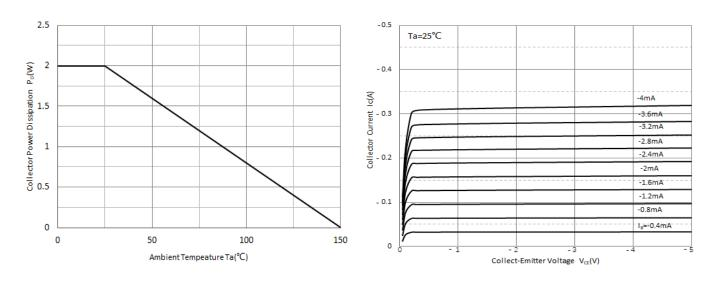




■ Electrical Characteristics (Ta=25°C unless otherwise noted)

ltem	Symbol	Unit	Conditions	Min	Тур	Max	
Collector-base breakdown voltage	V _{(BR)CBO}	V	I _c = -100uA, I _E =0	-100			
Collector-emitter breakdown voltage	V _{(BR)CEO}	V	I _C = -30mA, I _B =0	-100			
Emitter-base breakdown voltage	V _{(BR)EBO}	V	I _E = -1mA, I _C =0	-5			
Collector-base cut-off current	I _{CBO}	mA	V _{CB} =-100V			-0.1	
Collector cutoff current	I _{CEO}	mA	V _{CE} =-60V			-0.7	
Emitter-base cut-off current	I _{EBO}	mA	V _{EB} =-5V			-1	
	h _{FE}		V _{CE} = -4V, I _C = -0.3A	30			
DC current gain		11FE	11FE	IFE	V _{CE} = -4V, I _C = -3A	15	
Collector-emitter saturation voltage	V _{CE(sat)}	V	I _C = -6A, I _B = -0.6A			-1.5	
Base-Emitter Voltage	V _{BE}	V	V _{CE} = -4V, I _C = -3A			-2.0	
Collector-base output capacitance	Cob	pF	V _{CB} =-10V,I _E =0A,f=1MHz		96		

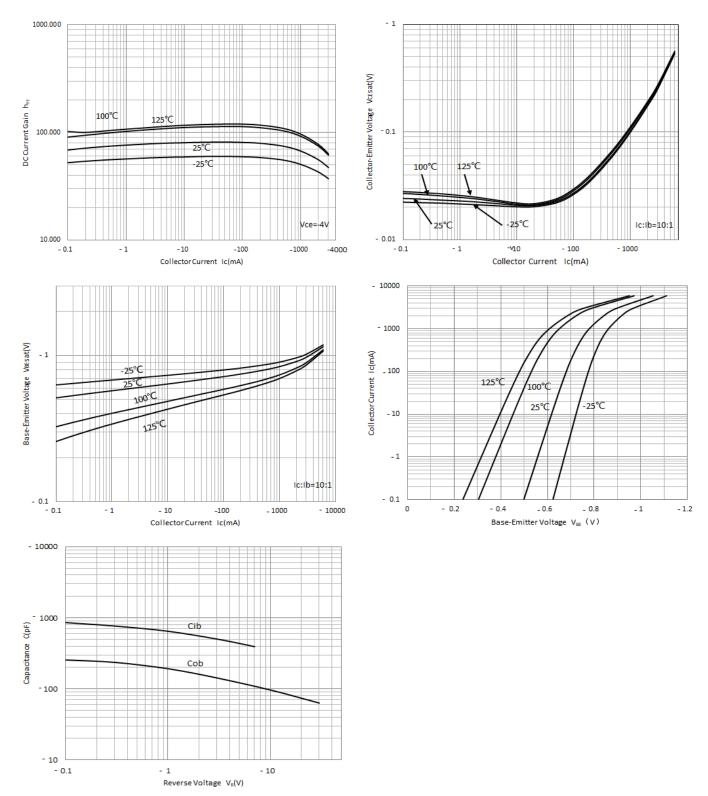
Characteristics(Typical)







Characteristics(Typical)



3/5

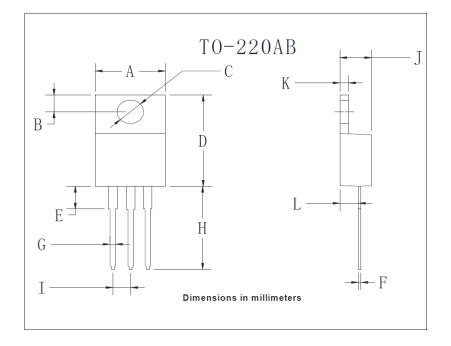




Ordering Information (Example)

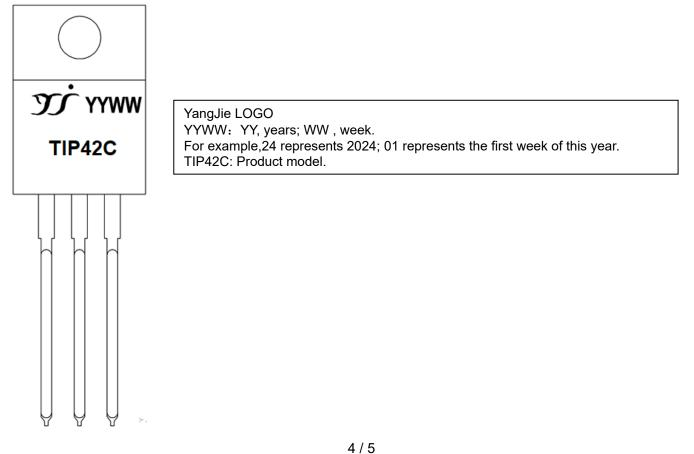
PREFERED P/N	PACKING CODE	MINIMUM PACKAGE(pcs)	INNER BOX QUANTITY(pcs)	OUTER CARTON QUANTITY(pcs)	DELIVERY MODE
TIP42C	B1	50/Tube	1000	2000	Tube

■ TO-220AB Package information



TO-220AB				
Dim	Min	Max		
А	9.95	10.35		
В	2.55	2.95		
С	3.8	4.0		
D	14.95	15.25		
Е	3.75	4.25		
F	0.26	0.5		
G	0.68	0.94		
Н	13.4	13.9		
I	2.35	2.65		
J	4.38	4.78		
К	1.14	1.4		
L	2.37	2.79		

Marking code







Disclaimer

The information presented in this document is for reference only. Yangzhou Yangjie Electronic Technology Co., Ltd. reserves the right to make changes without notice for the specification of the products displayed herein to improve reliability, function or design or otherwise.

The product listed herein is designed to be used with automotive electronics, are not designed for use in medical, life-saving, lifesustaining, or military, Yangjie or anyone on its behalf, assumes no responsibility or liability for any damages resulting from such i mproper use of sale.

This publication supersedes & replaces all information previously supplied. For additional information, please visit our website http:// www.21yangjie.com , or consult your nearest Yangjie's sales office for further assistance.